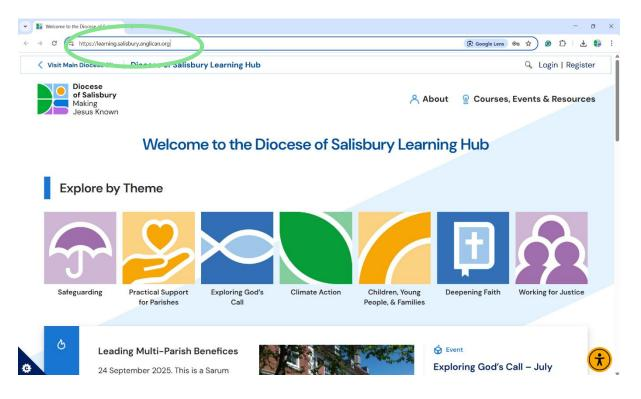
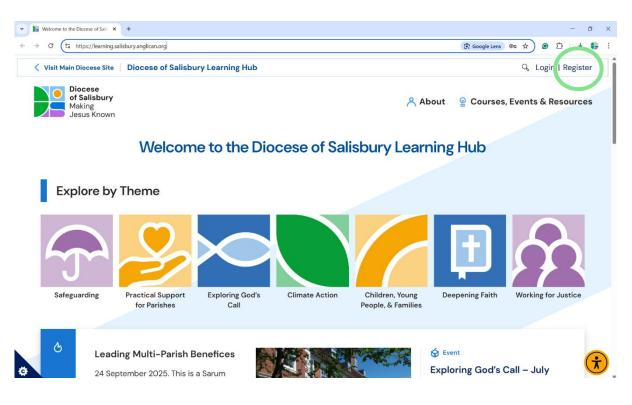
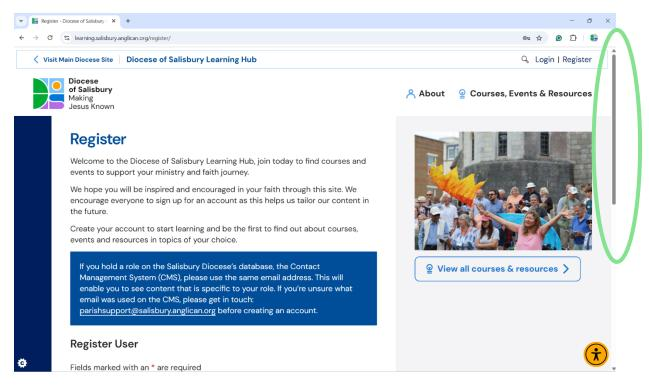
1. Type learning.salisbury.anglican.org into your browser search bar.



## 2. Click on register in the top right corner.



3. This page will appear, scroll down using the right hand side grey bar.



4. Type in your email, please use the email the diocese holds for you, if applicable.

When you begin to type in your email address the system will automatically fill out your first and last name.

If it does not please continue to type in your first and last name manually.

Fields marked with an * are required	
Email *	
First Name *	
Last Name *	
Last Name *	
Your data will be processed in accordance with our Privacy and Data Policies.	
_	
Submit	

5. Click submit.

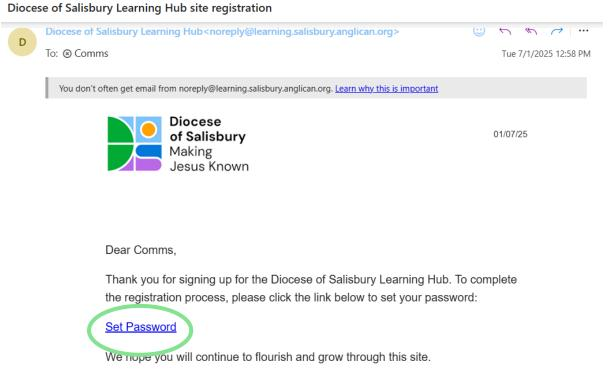
Register User	
Fields marked with an * are required Email *	
First Name *	
Last Name *	
Your data will be processed in accordance with our Privacy and Data Policies.	
Submit	

6. This will be the screen that will appear.

	events to support your mir We hope you will be inspire encourage everyone to sig the future. Create your account to sta events and resources in to If you hold a role on the Management System (C enable you to see conte email was used on the C parishsupport@salisbur Thank you for your registra	ed and encouraged in your faith through this site. We n up for an account as this helps us tailor our content in rt learning and be the first to find out about courses, pics of your choice. Salisbury Diocese's database, the Contact MS), please use the same email address. This will nt that is specific to your role. If you're unsure what MS, please get in touch: <u>yanglican.org</u> before creating an account.	✓ View all courses & resources >
ø	Diocese of Salisbury	Diocese of Salisbury Learning Hub Emmaus House, The Avenue, Wilton, Salisbury SP2 OFG	Return to Diocese website 📏 庆

 $(\mathbf{\dot{x}})$ 

7. Open your emails and set your password, please note: this email can take up to 5 minutes to arrive. Click on set password.



Diocese of Salisbury Learning Hub

 Type a password into 'new password' box and repeat in 're-enter new password'. To note:

You can click on the eye button to view your password whilst typing it. Your password must be at least 12 characters, have a special character and contain a number.

→ C C learning.salisbury.anglican.org/my-libra	ary/lost-password/?show-reset-form=true&action	∞ ☆ 🙆 🗘 🌻
Visit Main Diocese Site Diocese of	Salisbury Learning Hub	Q Login   Register
Diocese of Salisbury Making Jesus Known	At	pout 💡 Courses, Events & Resources
Set New Password		
Enter a new password below. New password *	Re-enter new password *	
	10 10 10 10 10 10 10 10 10 10 10 10 10 1	ø
Save		
Diocese of Salisbury	Diocese of Salisbury Learning Hub	Return to Diocese website 💙

## 9. Click Save.

Visit Main Diocese Site Diocese of State	Salisbury Learning Hub		Q Login   Register
Diocese of Salisbury Making Jesus Known		😤 About	
Set New Password			
Enter a new password below.			
New password *		Re-enter new password *	
	ø		ø
Save			
Diocese of Salisbury	Diocese of Salisbury Learnin		Return to Diocese website >
# Making	Emmaus House, The Avenue, Wilton, Sa Contact us	lisbury SP2 UPG	

10. This welcome screen will appear.

Visit Main Diocese Site Diocese of Salisbury Learning Hub	9, Hi, Comms 🕲
Diocese of Salisbury Making Jesus Known	III\ My Library 💿 Recommended for me
Welcome	and a second
Thank you for registering with the Diocese of Salisbury Learning Hub, here you will find access to our Diocesan courses, events and training. Our vision is to Make Jesus Christ Known so all may <b>flourish and grow</b> . We encourage everyone to actively participate in the offers provided to help us flourish as individuals, churches and communities.	
Getting Started	A designed by the
Click on Courses, Events & Resources to start exploring our offerings.	
If you prefer, click <u>Calendar</u> to see upcoming events by date.	
To personalise your recommendations, select the topics of interest in <u>My Library</u> .	Q View all courses & resources >
We hope you will be inspired and encouraged in your faith through the Learning Hub. For a more detailed guide on how to use the site, please click the button below.	
How to use the site	
	( <del>;</del>
	-

Registration is then complete.