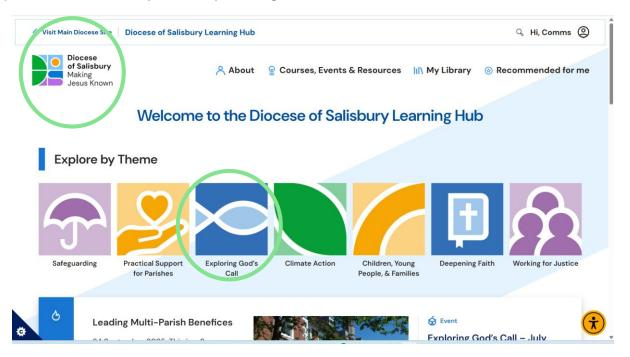
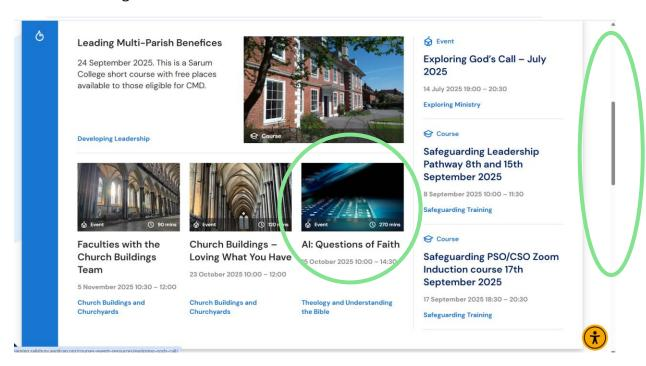
The following are all methods of searching for what you are looking for, if you are logged into the system.

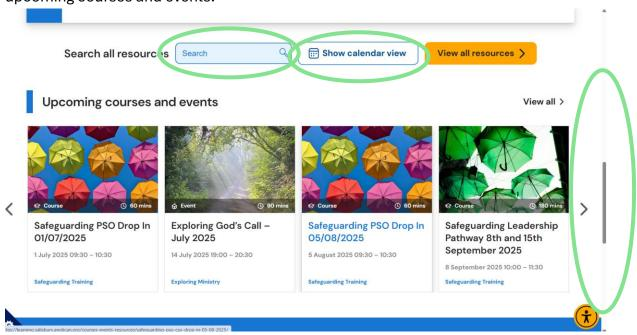
This is the homepage, which can be found by clicking on the Diocese of Salisbury logo in the top left. You can filter by theme by clicking on one of the icons.



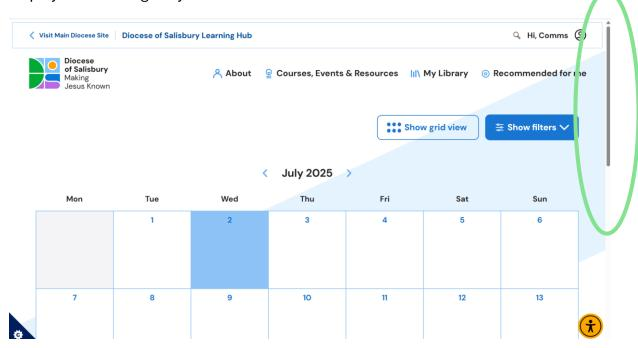
If you scroll further down this page you will see 'in focus' courses and events. You can click on the title or image to book.



If you scroll down further on this page you will see the search bar which you can type in by clicking on it, the calendar view which can be accessed by clicking on it and upcoming courses and events.



This is what the calendar view appears as, scroll down using the grey bar to see courses displayed chronologically.

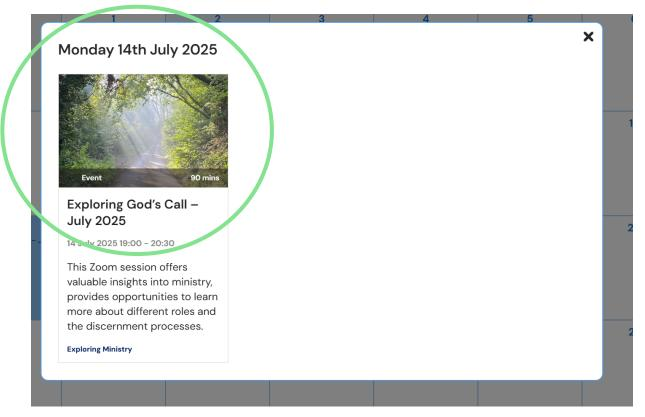


How to find what you are looking for on Diocese of Salisbury Learning Hub

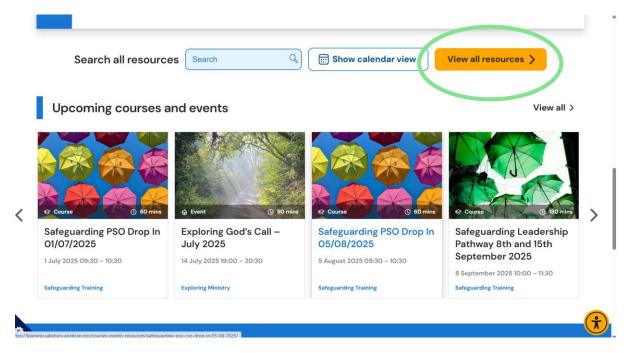
Click on the text to view which courses are on that day.



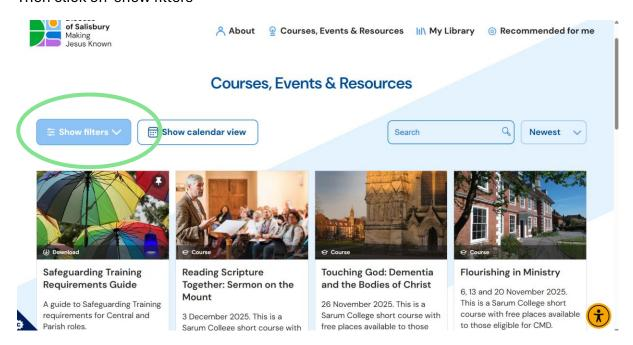
This will be the screen that appears. Click on the title or photo of the course and follow the instructions provided on how to book.



You can additionally search by themes and topics, click on 'view all resources'



Then click on 'show filters'



Themes and Topics help to 'group' the information. This site has themes such as 'Practical Support for Parishes'.

Within the theme 'Practical Support for Parishes' are topics:

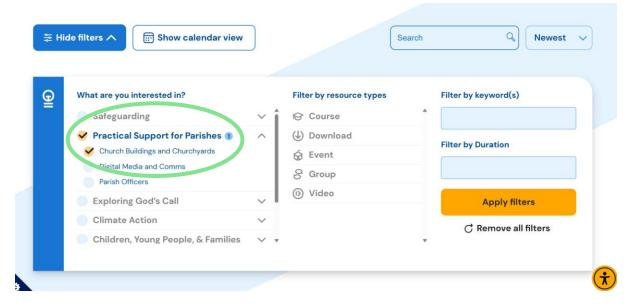
- Church Buildings and Churchyards
- Digital Media and Comms

How to find what you are looking for on Diocese of Salisbury Learning Hub

- Giving and Fundraising
- Parish Officers

The example below shows the theme 'Practical Support for Parishes' ticked, with all four topics chosen.

You can untick individual topics. Once you have made your choices, click the yellow 'Apply filters' button, the page will reload, and the pages of interest will be below it.



For more guidance on how to navigate the site: learning.salisbury.anglican.org/about/